Emirates Global Sukuk Fund

Fact Sheet July 2022





Details	
Fund Manager	Emirates NBD Fund Managers (Jersey) Ltd
Investment Manager	Emirates NBD Asset Management Ltd regulated by the Dubai Financial Services Authority
Lead Manager	Angad Rajpal, CFA
Associate Managers	Parth Kikani, CFA Chandru Bhatia
Domicile	Jersey, Channel Islands
Fund Launch Date	21 April 2010
Current Fund Size	USD 142.5 million
Dealing Frequency	Daily

Life Company Codes					
Utmost	EMEE				
Hansard	MC183 / MC138S2				
Noor Takaful	EISEGSF				
Metlife Alico	EMG, ESG (S Share Class)				
Salama	GB00B1224310				
Quilter International	98216 (USD), 98217 (GBP), 98218 (EUR)				
Oman Insurance Company	H86				
Zurich	I3USD (Regulars), VJUSD (Singles)				

Ratings



Morningstar Rating 3 Year

Top 5 Holdings*	
KSA Sukuk Limited 2031	3.7%
DP World Salaam Perpetual	3.6%
EMG Sukuk Limited 2024	3.6%
Perusahaan 2050	3.5%
Arab National Bank 2030	2.9%
Total number of holdings	61

Key Metrics*	
Yield to Maturity	5.63%
Current Yield	4.70%
Duration	4.65
Average Credit Rating*	BBB

Contact Details

Email: assetmanagement@emiratesnbd.com

Tel: +971 4 370 0022

Website: www.emiratesnbd.com/assetmanagement

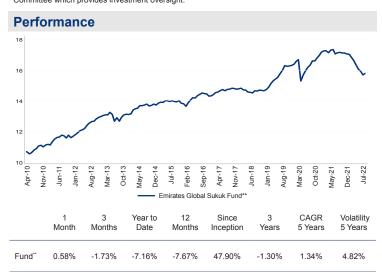
Investment Objective

The Emirates Global Sukuk Fund is a feeder fund to the Emirates NBD SICAV – Emirates Global Sukuk Fund, a sub-fund of the Luxembourg domiciled Emirates NBD SICAV. The US Dollar denominated and Shari'a compliant open-ended underlying fund will invest in a diversified portfolio of Sukuk. The primary investment objective of the fund is to achieve high income as well as capital growth. Certain share classes of the fund will make income distributions on a semi-annual basis, derived from income generated by the underlying Sukuk or maturity proceeds of Sukuk.

Team

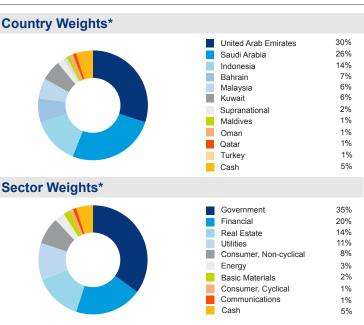
With one of the largest track records in the MENA region, Emirates NBD Asset Management operates as an independent asset manager based in the DIFC and backed by Emirates NBD Bank PJSC, one of the largest financial service groups in the UAE.

The team employs sophisticated techniques to drive performance and control risk. This helps manage volatility during periods of market stress, as well as maintain performance above major peers during most periods. The Head of Fixed Income, Angad Rajpal has been in the industry for almost twelve years and is assisted by Director of Fixed Income Parth Kikani and Senior Portfolio Manager Chandru Bhatia, both of whom have over 10 years' industry experience. The portfolio managers are supported by three analysts, who provide in-depth company and security analysis, as well as a dedicated risk management function. The risk management function reports independently to the Investment Committee which provides investment oversight.



^{**} Source: Emirates NBD Asset Management, I Share Class, bid to bid, USD terms with net income reinvested. Manager inception since 1*June 2010.

Dividend History 2022 2021 2020 2019 2018 2017 2016 2015 2014 2013 June 2% 2% 2% 2% 2% 2% 2% 2% 2% 2% December 2% 2% 2% 2% 2% 2% 2% 2% 2%




Source: Emirates NBD Asset Management analysis as at 28th July 2022. The Emirates Global Sukuk Fund is a feeder fund to the Emirates NBD SICAV Emirates Global Sukuk Fund and all underlying holdings datal pertain to that fund. All Shari'a compilant products and services are approved by the Shari'a Supervisory Board of Emirates NBD Asset Management Limited.

and services are approved by the Shah a Supervisory Board of Enfinales NBD Asset Management Enfinited.

† Average credit rating based on the highest available rating of each issue and assumed ratings on non-rated issues

Emirates Global Sukuk Fund







Fund Performance Data

			-										
	January	February	March	April	May	June	July	August	September	October	November	December	Total
2010	-	-	-	-0.17%	-1.19%	0.90%	1.43%	1.00%	1.33%	0.33%	-0.90%	1.90%	3.86%
2011	0.40%	-0.36%	1.78%	1.49%	1.03%	0.16%	0.95%	-0.32%	-1.18%	1.51%	-1.28%	0.80%	5.03%
2012	0.89%	1.04%	0.94%	0.55%	0.64%	1.60%	1.21%	0.83%	0.17%	1.10%	0.77%	0.41%	10.64%
2013	0.42%	0.41%	-0.06%	1.15%	-1.02%	-3.13%	1.74%	-1.72%	1.85%	1.27%	0.24%	-0.15%	0.87%
2014	0.28%	1.82%	0.71%	0.32%	1.15%	-0.06%	0.40%	0.37%	-0.88%	0.26%	0.64%	-0.43%	4.64%
2015	0.81%	0.42%	-0.08%	0.75%	0.17%	-0.44%	0.32%	-0.40%	-0.04%	0.46%	-1.14%	-0.22%	0.59%
2016	-1.12%	1.56%	1.27%	0.95%	0.01%	0.94%	0.56%	0.72%	-0.36%	-0.04%	-1.07%	0.14%	3.56%
2017	0.61%	0.80%	0.32%	0.50%	0.56%	-0.56%	0.61%	0.16%	0.33%	-0.12%	-0.25%	0.21%	3.19%
2018	0.15%	-0.57%	-0.22%	-0.73%	-0.15%	-0.34%	0.99%	-0.06%	0.33%	-0.14%	-0.10%	0.51%	-0.35%
2019	1.13%	1.48%	1.10%	0.74%	0.59%	1.66%	1.34%	1.75%	-0.16%	0.02%	0.36%	0.44%	10.93%
2020	1.12%	0.58%	-8.14%	2.55%	1.53%	1.50%	0.74%	1.79%	0.03%	1.05%	1.13%	1.15%	4.68%
2021	0.40%	0.02%	-0.66%	0.95%	0.25%	-1.64%	0.41%	0.19%	-0.26%	-0.05%	-0.36%	-0.07%	-0.84%
2022	-1.26%	-1.10%	-1.59%	-1.69%	-0.82%	-1.50%	0.58%						-7.16%

Fund Codes and Fees

Share Class	NAV / Share (29.07.2022)^^	Annual Management Fee	Entry Charge	ISIN	Bloomberg Code
A USD Acc	15.3656	1.25%	Up to 4%	GB00B1224310	EMDYLQR JY
A USD Inc	8.8397	1.25%	Up to 4%	JE00B636PZ67	EMGSKAI JY
A EUR Acc	16.6369	1.25%	Up to 4%	JE00B5V8LK49	EMGSKAA JY
B USD Acc [^]	13.8438	1.25%	-	JE00B629B698	EMGSKBA JY
B USD Inc [^]	-	1.25%	-	JE00B5NK3X56	EMGSKBI JY
C USD Acc [^]	10.8834	1.25%	-	JE00B62ZNK52	EMGSKCA JY
C USD Inc [^]	-	1.25%	-	JE00B62VLC17	EMGSKCI JY
G USD Acc [^]	11.1197	1.25%	Up to 4%	JE00BDVZM196	EMGSKGA JY
G USD Inc [^]	-	1.25%	Up to 4%	-	-
I USD Acc	15.8163	1.10%	Up to 2%	GB00B1223452	EMDYLQI JY
I USD Inc	8.9564	1.10%	Up to 2%	JE00B6361Y75	EMGSKII JY

[^] An additional distribution fee of 0.50% applies

Emirates NBD Fund Managers (Jersey) Limited, Emirates Funds Limited, Emirates Portfolio Management PCC and all their underlying sub funds, domicited in Jersey, are regulated by the Jersey Financial Services Commission.

The information and opinions expressed herein are made in good faith and are based on sources believed to be reliable but no representation or warranty, express or implied, is made as to their accuracy, completeness or correctness. These opinions are not intended to serve as authoritative investment advice and should not be used in substitution for the exercise of own judgment. This information, including any expression of opinion, has been obtained from or is based upon sources believed to be reliable, and is believed to be fair and not misleading. Any opinion or estimate contained in this material is subject to change without notice. Neither Emirates NBD and Partices NBD and Partices NBD and Services NBD asset Management Limited ("Emirates NBD And Na) together "Emirates NBD and Na) together "Emirates NBD and Partices NBD and Emirates NBD and Partices NBD and Na) together "Emirates NBD and Na) toge

This information is not for distribution to the general public but for intended recipients only and may not be published, circulated, reproduced or distributed in whole or part to any other person without the written consent of Emirates NBD Group. Where this information relates to the Fund or an investment product licensed to be marketed, it is directed to persons authorised to invest in the Fund/ investment product as applicable, and residing in jurisdictions where the Fund/ investment product is authorised for distribution or where no such authorisation is required. Prospective investors should be aware that investment in the Fund acrains a significant degree of risk. The Fund/ investment product is intended for sophisticated investors only who understand the risks involved in investing in the Fund / investment product and an withstand any potential loss there from. The Fund/ investment product any not be guaranteed and historical performances are not indicative of for otherwise used as a proxy for the future or likely performance of the Fund/ investment products. The value of the investment and the income from it can fall as well as rise as the Fund/ investment products are subject to investment risks, including the possible loss of the principal amount invested. The information contained herein does not have any regard to the specific investment objectives, financial situation or the particular needs of any person. Furthermore, the Fund contains specific geographical and asset class risks.

Past performance is not indicative of future performance. The value of investments and the income derived from them may go down as well as up and you may not receive back all the money which you invest

For a full outline on applicable fees, please refer to the Fund's prospectus, supplement or term sheet

© 2014 Morningstar. All Rights Reserved. The information, data, analyses and opinions ("information") contained herein: (1) include the proprietary information of Morningstar and its content providers; (2) may not be copied or redistributed except as specifically authorised; (3) do not constitute investment advice; (4) are provided solely for informational purposes; (4) are bit warranted to be complete, accurate or timely; and (6) may be drawn from fund data published on various dates. Morningstar is not responsible for any trading decisions, damages or other loses related to the Information or its use. Please verify all of the Information before using it and don't make any investment decisions except upon the advice of a professional financial advisor. Past performance is no guarantee of future results. The value and income derived from investments may go down as well as up.

^{^^} Pricing date as at 28.07.2022