# **Emirates Global Sukuk Fund**

# Fact Sheet August 2021



Details	
Fund Manager	Waystone Management Company (Lux) S.A.
Investment Manager	Emirates NBD Asset Management Ltd regulated by the Dubai Financial Services Authority
Lead Manager	Angad Rajpal, CFA
Associate Managers	Parth Kikani, CFA Chandru Bhatia
Domicile	Luxembourg
Fund Launch Date	9 September 2014
Current Fund Size	USD 450.7 million
Dealing Frequency	Daily

# Rating\*





# **Dividend History**

	March	June	September	December
2021	1%	1%		
2020	1%	1%	1%	1%
2019	1%	1%	1%	1%
2018	-	2%	-	2%
2017	-	2%	-	2%
2016	-	2%	-	2%

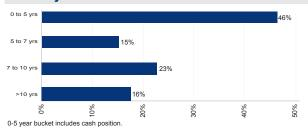
#### Top 5 Holdings\*

DP World Salaam Perpetual	3.6%
Arab National Bank 2030	2.9%
Perusahaan 2028	2.8%
Saudi Electricity 2043	2.8%
Perusahaan 2050	2.8%
Total number of holdings	62

#### **Kev Metrics\***

Yield to Maturity	4.85%
Current Yield	4.15%
Duration	4.68
Average Credit Rating*	BBB-

## **Maturity Profile\***



## **Contact Details**

Email: assetmanagement@emiratesnbd.com

Tel: +971 4 370 0022

Website: www.emiratesnbd.com/assetmanagement

# **Investment Objective**

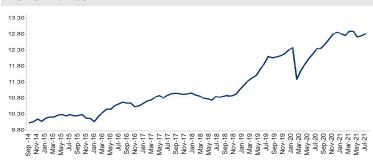
The fund is a US Dollar denominated, Shari'a compliant open ended fund that will invest in a diversified portfolio of Sukuk. The primary investment objective of the fund is to achieve high income as well as capital growth. Certain share classes of the fund will make income distributions on a quarterly basis, derived from income generated by the underlying Sukuk or maturity proceeds of Sukuk.

#### Team

With one of the largest track records in the MENA region, Emirates NBD Asset Management operates as an independent asset manager based in the DIFC and backed by Emirates NBD Bank PJSC, one of the largest financial service groups in the UAE.

The Head of Fixed Income, Angad Rajpal has been in the industry for almost twelve years and is assisted by Director of Fixed Income Parth Kikani and Senior Portfolio Manager Chandru Bhatia, both of whom have over 10 years' industry experience. The portfolio managers are supported by three analysts. The team includes two CFA Charter Holders who provide in-depth company and security analysis, as well as a dedicated risk management function. The risk management function reports independently to the Investment Committee which provides investment oversight.

#### **Performance**



Emirates Global Sukuk Fund\*

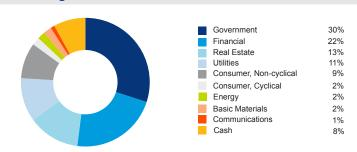
	1 Month	3 Months	YTD	12 Months	Since Inception	3 Years	CAGR 5 Years	Volatility 5 Years	
Fund (USD Base Currency)**	0.45%	-0.57%	0.04%	3.74%	27.72%	18.34%	3.72%	4.53%	

<sup>\*\*</sup> Source: Emirates NBD Asset Management, I Share Class, bid to bid, USD terms with net income reinvested.

# **Country Weights\***



## **Sector Weights\***



<sup>\*</sup>Source: Emirates NBD Asset Management analysis as at 30th August 2021. All Shari'a compliant products and services are approved by the Shari'a Supervisory Board of Emirates NBD Asset Management Limited.

<sup>\*</sup>Average credit rating based on the highest available rating of each issue and assumed ratings on non-rated issues.

# **Emirates Global Sukuk Fund**





	D (	<b>D</b>
Fund	Performance	Data

	January	February	March	April	May	June	July	August	September	October	November	December	Total
2014	-	-	-	-	-	-	-	-	-	0.36%	0.84%	-0.72%	0.47%
2015	0.95%	0.36%	-0.04%	0.63%	0.23%	-0.49%	0.50%	-0.45%	0.07%	0.36%	-1.12%	-0.10%	0.88%
2016	-1.01%	1.58%	1.30%	0.96%	-0.09%	1.13%	0.50%	0.54%	-0.22%	-0.05%	-1.05%	0.25%	3.88%
2017	0.69%	0.68%	0.41%	0.69%	0.53%	-0.63%	0.64%	0.49%	0.13%	-0.02%	-0.31%	0.22%	3.56%
2018	0.19%	-0.57%	-0.29%	-0.59%	-0.15%	-0.46%	1.07%	-0.21%	0.75%	-0.24%	0.06%	0.50%	-0.12%
2019	1.40%	1.24%	1.22%	0.76%	0.73%	1.70%	1.33%	1.98%	-0.36%	0.21%	0.28%	0.51%	11.53%
2020	1.02%	0.58%	-8.01%	2.37%	1.74%	1.52%	1.14%	1.40%	0.10%	1.00%	1.30%	1.26%	5.10%
2021	0.40%	-0.31%	-0.47%	1.07%	-0.07%	-1.32%	0.31%	0.45%	-				0.04%

#### **Fund Codes and Fees**

Share Class	NAV / Share (31.08.2021) <sup>^^</sup>	Annual Management Fee	Entry Charge	ISIN	Bloomberg Code
A USD Acc	12.5190	1.25%	Up to 4%	LU1060356364	EGSKAUA LX
A USD Inc	9.5910	1.25%	Up to 4%	LU1060356448	EGSKAUI LX
A GBP Acc	-	1.25%	Up to 4%	LU1307853793	EGSKSGA LX
A GBP Inc	9.5359	1.25%	Up to 4%	LU1303289893	EGSKAGI LX
A EUR Acc	12.4675	1.25%	Up to 4%	LU1060356281	EGSKAEA LX
A EUR Inc	9.5398	1.25%	Up to 4%	LU1311566001	EMGSAEI LX
B USD Acc <sup>^</sup>	-	1.25%	-	LU1060356521	EGSKBUA LX
B USD Inc <sup>^</sup>	9.4527	1.25%	-	LU1060356794	EGSKBUI LX
B EUR Acc <sup>^</sup>	-	1.25%	-	LU1317402557	EMGSBEA LX
B EUR Inc <sup>^</sup>	9.5090	1.25%	-	LU1317402714	EMGSBEI LX
B AED Acc <sup>^</sup>	-	1.25%	-	LU1317402987	EMGSBAA LX
B AED Inc <sup>^</sup>	9.8005	1.25%	-	LU1317403100	EMGSBAI LX
C USD Acc <sup>^</sup>	11.5612	1.25%	-	LU1060356877	EGSKCUA LX
C USD Inc <sup>^</sup>	8.8468	1.25%	-	LU1060356950	EGSKCUI LX
C EUR Acc <sup>^</sup>	-	1.25%	-	LU1311566183	EMGSCEA LX
C EUR Inc <sup>^</sup>	9.5821	1.25%	-	LU1317403522	EMNGCEI LX
C AED Acc^	11.1650	1.25%	-	LU1317403878	EMNGCAA LX
C AED Inc <sup>^</sup>	9.4746	1.25%	-	LU1317404090	EMNGCAI LX
G USD Acc <sup>^</sup>	-	1.25%	Up to 4%	LU1060357099	EGSKGUA LX
G USD Inc <sup>^</sup>	-	1.25%	Up to 4%	LU1060357172	EGSKGUI LX
S USD Acc	10.1980	0.75%	Up to 4%	LU1654397162	EMGSSUA LX
I USD Acc	12.7724	1.10%	Up to 4%	LU1060357255	EGSKIUA LX
I USD Inc	9.9619	1.10%	Up to 4%	LU1060357339	EGSKIUI LX
R USD Acc	-	1.10%	Up to 4%	LU1307853959	EGSKRUA LX
R USD Inc	10.0362	1.10%	Up to 4%	LU1303289976	EGSKRUI LX
R GBP Acc	-	1.10%	Up to 4%	LU1307854254	EGSKRGA LX
R GBP Inc	-	1.10%	Up to 4%	LU1303290040	EGSKRGI LX
R EUR Acc	-	1.10%	Up to 4%	LU1307854502	EGSKREA LX
R EUR Inc	-	1.10%	Up to 4%	LU1303290123	EGSKREI LX

<sup>^</sup> An additional distribution fee of 0.50% applies ^^ Pricing date as at 30.08.2021

Emirates NBD SICAV is domiciled in Luxembourg and regulated by the Luxembourg Commission de Surveillance du Secteur Financier

The information and opinions expressed herein are made in good faith and are based on sources believed to be reliable but no representation or warranty, express or implied, is made as to their accuracy, completeness or correctness. These opinions are not intended to serve as authoritative investment advice and should not be used in substitution for the exercise of own judgment. This information, including any expression of opinion, has been obtained from or is based upon sources believed to be reliable, and is believed to be fair and not misleading. Any opinion or estimate contained in this material is subject to change without notice. Neither Emirates Islamic PLSC, Emirates NBD ank PLSC ("Emirates NBD") and Emirates NBD Asset Management Limited ("Emirates NBD Group" nor any of its directors or employees give any representation or warranty as to the reliability, accuracy or completeness of the information, nor do they accept pany responsion, including by negligence) for enrors in, or omissions from the information. Emirates NBD As M is regulated by the DuBF Inancian, or not offer solves a whore the products available from the Emirates NBD Group please contact your local Emirates NBD Asset Nanagement or advisory service. Prospective investors in the Fund must obtain and carefully read the Fund's most recent Term Sheet and Prospectus as well as seek separate independent financial advice if required prior to making an investment in the Fund to assess the suitability, lawfulness and risks involved. Emirates NBD Group will not be held liable for actions taken, or not taken, as a result of the publication of this document.

This information is not for distribution to the general public but for intended recipients only and may not be published, circulated, reproduced or distributed in whole or part to any other person without the written consent of Emirates NBD Group. Where this information relates to the Fund or an investment product licensed to be marketed, it is directed to persons authorised to invest in the Fund / investment product as applicable, and residing in jurisdictions where the Fund / investment product is authorised for distribution or where no such authorisation is required. Prospective investors should be aware that investment in the Fund carries a significant degree of risk. The Fund / investment product in the Fund carries a significant degree of risk. The Fund / investment product and can withstand any potential loss there from. The Fund / investment product and can withstand any potential loss there from. The Fund / investment product and can withstand any potential loss there from it can fall as well as rise as the Fund / investment product. The value of the future or likely performance of the Fund of investment and the income from it can fall as well as rise as the Fund / investment products are subject to investment in the Fund of any person. Furthermore, the Fund contains specific geographical and assert class risks, whereby I might be difficult for an investment on the Fund, or to obtain information about performance. All fladar contained above is source: Emirates NBD AM, bit to bit with net income reinvested in US Diolar terms. All Sharia's comprisions of Sharia's Supervisory Board of Emirates NBD Asset Management Limited. Past performance is not indicative of future performance. The value of investments and the income derived from them may go down as well as up and you may not receive back all the money which you invest. For a full outline on applicable fees, please refer to the prospectus or term sheet.

© 2014 Morningstar. All Rights Reserved. The information, data, analyses and opinions ("Information") contained herein: (1) include the proprietary information of Morningstar and its content providers; (2) may not be copied or redistributed except as specifically authorised; (3) do not constitute investment advice; (4) are provided solely for informational purposes; (4) are bit warranted to be complete, accurate or timely; and (6) may be drawn from fund data published on various dates. Morningstar is not responsible for any trading decisions, damages or other losses related to the Information or timely; and (6) may be drawn from fund data published on various dates. Morningstar is not responsible for any trading decisions, damages or other losses related to the Information or timely; and (6) may be drawn from fund data published on various dates. Morningstar is not responsible for any trading decisions, damages or other losses related to the Information or various dates. Morningstar and its content providers; (2) may not be copied or redistributed except as specifically authorised; (3) do not constitute investment and its content providers; (2) may not be copied or redistributed except as specifically authorised; (3) do not constitute investment and its content providers; (2) may not be copied or redistributed except as specifically authorised; (3) do not constitute investment and its content providers; (2) may not be copied or redistributed except as specifically authorised; (3) do not constitute investment and its content providers; (2) may not be copied or redistributed except as specifically authorised; (3) do not constitute investment and its content providers; (2) may not be copied and its content providers; (2) may not be copied and its content providers; (2) may not be copied and its content providers; (2) may not be copied and its content providers; (2) may not be copied and its content providers; (2) may not be copied and its content providers; (2) may not be copied and its content providers; (2) may