AZIMUT GLOBAL SUKUK

LU1435409286 (Shariah-Compliant) SHARE CLASS: AME (USD ACC) Unless otherwise stated, all data as of the end of February 2024

MONTHLY COMMENTARY

In February, the Azimut Global Sukuk Fund (the Fund) was up by 0.22% (0.18% YTD) versus the Dow Jones Sukuk Price Return Index down by 0.61% (-1.31% YTD). Fixed income markets generated mixed returns in February. Government bonds and investment grade credit sold off after US inflation print came higher than expected. On the other hand, high yield credit rallied during the month on the back of robust economic data from the US as highlighted by better than expected jobs data as well as by an uptick in survey (ISM) data. Investors sentiment was also positively impacted by developments relating to the artificial intelligence segment and its potential to drive further economic growth. Oil prices ended the month higher due to escalating conflict in the Middle East (ME) especially in the Red Sea area and on expectations that OPEC+ would continue to hold back supply to drive prices higher. ME credit (sukuk and conventional) ended the month higher with high yield outperforming investment grade credit which, in addition to being impacted by rising bonds yields, also came under pressure due to new supply. The fund's portfolio duration remains low and stable at 3.9 years (average maturity of 5.0 years) with cash and cash equivalents and IILM issues accounting for 0% of the NAV. The portfolio diversification stays at high levels (106 issues and the top 10 positions accounting for 27.8% of the total NAV) with an average rating of BBB-. The Fund's currency diversification (MYR, IDR, UAE, and TRY) is stable at 2.5% (notional) of NAV - which is below the selfimposed ceiling of 25%. The portfolio has 6.3% YTM (171 bps versus the equivalent maturity on the US-curve).

FUND OVERVIEW

The Fund aims to maximize profit income and capital appreciation by investing in Shariahcompliant fixed- or floating rate securities of government, government-related issuers, supranational entities and corporate issuers, including non-investment grade securities, with no restrictions in terms of rating, geographic or sector exposure. The Fund's base currency is USD. The currency exposure is not hedged.

1,300 1.200 1,100 1.000 2014 2016 2018 2020 2024 2022



KEY FACTS	
Fund Launch Date	2013
Share Class Launch Date	2016
Management Style	Active
NAV Frequency	Daily
Fund Category	Islamic
ISIN	LU1435409286
Domicile	Luxembourg
Investor Type	Retail
Fund Sub/Category	Sukuk
Fund Base Currency	USD
Share Class Currency	USD

PORTFOLIO MANAGERS & ADVISORS

Charles Féghali (Dubai)
Faisal Ali (Abu Dhabi)
Abdullah Kunt (Istanbul)
Maybank Asset Management Singapore PTE Ltd.
(Singapore)

TOP 5 HOLDINGS

SAUDI ELEC SUKUK 5.684% 23-11/04/2053	3.7%
DP WORLD SALAA 20-31/12/2060 FRN	3.5%
ESIC SUKUK 3.939% 19-30/07/2024	3.3%
RIYAD BANK 20-25/02/2030 FRN	3.0%
ARAB NATIONAL BK 20-28/10/2030 FRN	2.9%

FEES AND CHARGES	
Management Fees	1%
Max Exit Fees	Nil
Performance Fees	NO

FIXED INCOME METRICS	
Average Credit Rating	BBB-
Portfolio Duration	3.9
Portfolio Profit Rate (USD)	6.3%

PORTFOLIO METRICS	
AUM	USD 710 mln
NAV	USD 5.96
No. of Holdings	106
Historical Volatility (3 years)	1.7%

SUMMARY RISK INDICATOR (SRI)

Summary Risk Indicator based on both a market risk measure and a credit risk measure.

1 2	3	4	5	6	7
-----	---	---	---	---	---

GROWTH OF HYPOTHETICAL 1,000

Performances are displayed in the reference currency of the unit class, and is calculated on the basis of the Net Asset Value (NAV). The NAV is net of all fees, excluding only the commissions and costs incurred on the issue and redemption of units, or any taxes that may be levied. Past performance is not an indicator of current or future result.

2022

-5.29%

HISTORICAL PERFORMANCE

2021

0.83%

For more details, please refer to the PRIIPs Key Investor Document.

ROLLING PERIOD PERFORMANCE

TD	1M	3M	6M	1Y	3Y	5Y
18%	0.22%	2.26%	3.02%	4.49%	0.07%	11.94%

The figures shown relate to past performance. Past performance is not a reliable indicator of current or future results and should not be the sole factor of consideration when selecting a product or strategy.

0.1

Share Class performance is calculated on a Net Asset Value (NAV) basis, with income reinvested, net of fees.

2023

5.31%

+ 352 26 63 81 1

2019

8.34%

2020

4.30%

www.azimutinvestments.com

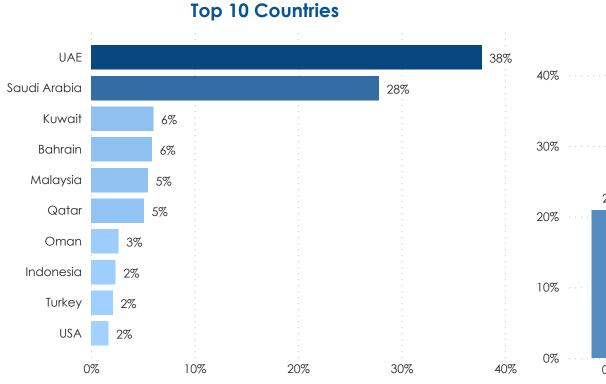
info@azimutinvestments.com

Past performance is not an indicator of current or future results.

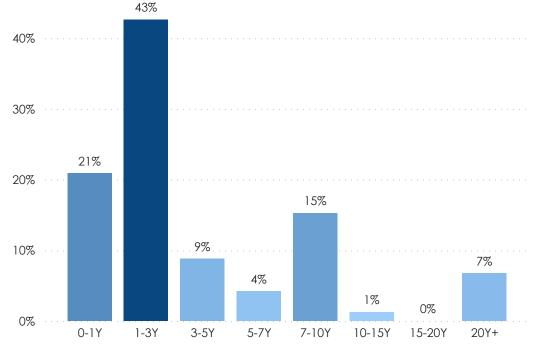
AZIMUT GLOBAL SUKUK

LU1435409286 (Shariah-Compliant) SHARE CLASS: AME (USD ACC) Unless otherwise stated, all data as of the end of February 2024

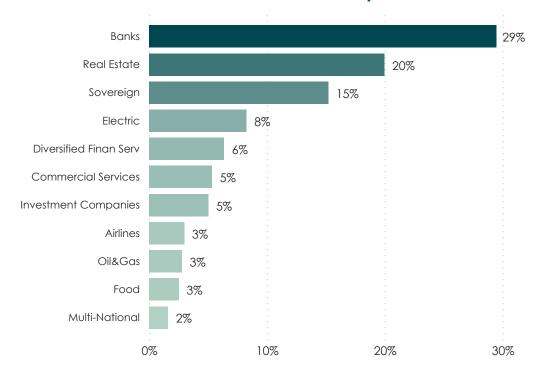




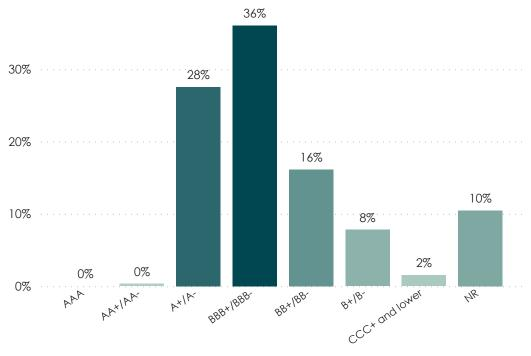
Bond Maturity Profile



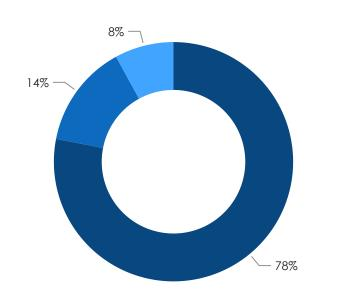
Fixed Income Breakdown by Sector



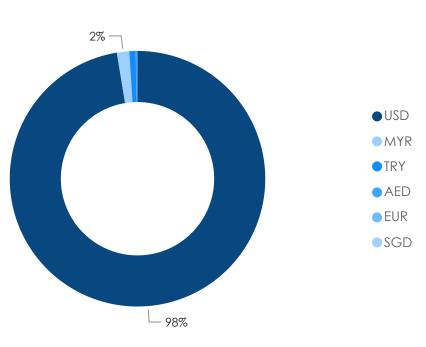
Credit Rating Breakdown

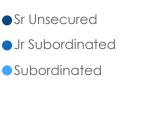


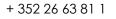
Payment Rank



Currency Breakdown







www.azimutinvestments.com

info@azimutinvestments.com

February 2024

Past performance is not an indicator of current or future results.



KEY RISKS

Credit Risk: Risks associated with issuers of debt securities, even those with a very high rating, may not be able to make payments to investors, or the fear associated with this risk may result in a decrease in the value of their debt securities.

Emerging Market Risk: Risks associated with investing in emerging markets. Due to their political instability, the volatility of the exchange rate of their currencies, and the limited number of investment opportunities, the risk of these markets is greater than in countries considered as developed.

Interest Rate Risk: Risks that the value of fixed-income securities will vary inversely to interest rate fluctuations.

For full disclosures on all key risks, please refer to the PRIIPs Key Investor Document.

ISIN	Class	Curr	Share	Max Entry Fees	Ongoing Charges	Max Exit Fees	Min Inv	Launch Date	Inv Type	Hedged
LU0942875963	DIS	USD	A (USD DIS)	2.00%	0.93%	Nil	250,000	10/11/2013	INST	No
LU0942876003	DIS	USD	B (USD DIS)		0.93%	2.5%	250,000	10/11/2013	INST	No
LU0947711882	DIS	EUR	MASTER (EURO DIS)		0.21%	Nil	250,000	10/11/2013	INST	No
LU1435409286	ACC	USD	A-ME (USD ACC)	2.00%	1.23%	Nil	1	10/11/2013	RETAIL	No
LU1435409369	DIS	USD	A-ME (USD DIS)	2.00%	1.26%	Nil	1	10/11/2013	RETAIL	No
LU1475577794	ACC	SGD	A-ME (SGD ACC)	2.00%	1.33%	Nil	1,000	10/11/2013	RETAIL	No
LU1475577877	DIS	SGD	A-ME (SGD DIS)	2.00%	1.33%	Nil	1,000	10/11/2013	RETAIL	No
LU1475582018	ACC	USD	MASTER (USD)		0.22%	Nil	1,000	10/11/2013	INST	No
LU1475582281	DIS	USD	MASTER (USD DIS)		0.22%	Nil	1,000	10/11/2013	INST	No
LU1590082407	ACC	GBP	A-ME (GBP ACC)	2.00%	1.32%	Nil	1	10/11/2013	RETAIL	No
LU1590082589	DIS	GBP	A-ME (GBP DIS)	2.00%	1.32%	Nil	1	10/11/2013	RETAIL	No
LU1590082662	ACC	AED	A-ME (AED ACC)	2.00%	1.33%	Nil	5	10/11/2013	RETAIL	No
LU1590082746	DIS	AED	A-ME (AED DIS)	2.00%	1.33%	Nil	5	10/11/2013	RETAIL	No
LU1789430904	ACC	MYR	MASTER (MYR)		0.24%	Nil	1,000	10/11/2013	INST	No
LU1789431118	DIS	MYR	MASTER (MYR DIS)		0.24%	Nil	1,000	10/11/2013	INST	No
LU2156774866	DIS	USD	D-ME (USD DIS)		1.86%	1.5%	1	10/11/2013	RETAIL	No
LU2156774940	DIS	AED	D-ME (AED DIS)		1.36%	1.5%	5	10/11/2013	RETAIL	No
LU2156775087	ACC	OMR	A-ME (OMR ACC)	2.00%	1.36%	Nil	5	10/11/2013	RETAIL	No
LU2156775160	DIS	OMR	A-ME (OMR DIS)	2.00%	1.36%	Nil	5	10/11/2013	RETAIL	No

AVAILABLE SHARE CLASS

Disclosure

The value of investment interests can fall as well as rise. Any capital invested may be at risk and you may not get back some or all of your original capital. The value of investments and any income is not guaranteed and can go down as well as up and may be affected by exchange rate fluctuations. This means that an investor may not get back the amount invested.

The source of sectoral classification used in Breakdown by Sector chart is the Bloomberg field Industry Group.

Notices

This is a marketing document intended for informational and/or marketing purposes only, and is only intended for persons residing in jurisdictions where the relevant funds are authorised for distribution or where no such authorisation is required. This document is confidential and is only intended for use by the person(s) to whom it was delivered. This document may not be reproduced (in whole or in part) nor may it be delivered, provided, sent, or in any other way made accessible to any other person without the prior written approval of Azimut Investments S.A. Unless otherwise stated, this document reflects the opinion of Azimut Investments S.A. as of the date of issue. This document does not constitute an offer nor a solicitation to purchase, subscribe to, or sell any currency, funds, products or financial instruments, to make any investment, or to participate in any particular trading strategy in any jurisdiction where such an offer or solicitation would not be authorised, or to any person to whom it would be unlawful to make such an offer or invitation. Azimut Investments S.A. assumes no responsibility for the correctness of the data, information and opinions contained in this document, and therefore may not be held liable for any omissions, inaccuracies or possible errors. The data and information contained in this document may come from third-party sources, either in whole or in part, and Azimut Investments S.A. shall consequently bear no liability for any inaccuracies in the content of such information. Therefore, while Azimut Investments S.A. has taken every reasonable measure to ensure that this information meets the requirements of reliability, correctness, accuracy and relevance, the information itself is provided without any guarantee of any kind. Azimut Investments S.A. has the right to modify the contents of this document at any time and at its sole discretion, without, however, assuming any obligations or guarantees for the updates and/or corrections applied. This document may refer to the past performance of investments. Past performance is not an indicator of current or future results. The value of your investment can decrease or increase. Any capital invested may be at risk, and you may not get back some or all of your original capital. In addition, any performance data included in this document does not take into account the fees and expenses charged upon the issuance and redemption of the securities, nor any taxes that may be levied. The tax treatment of any investment in the fund depends on your individual circumstances and may be subject to change in the future. Changes in exchange rates may cause increases or decreases in your return. Each investor must make his/her own independent decision regarding any securities or financial instruments mentioned herein, and should independently determine the merits or suitability of any investment. Investors are invited to carefully read the risk warnings and the regulations set out in the prospectus, the KIID, or the other legal documents - which are available in your local language free of charge through the website www.azimutinvestments.com or from your distributor - and are advised to seek professional advice from their financial advisors. The Funds' Legal Documents may also be obtained free of charge from Azimut Investments S.A. 2A rue Eugène Ruppert, 2453 Luxembourg, Grand Duchy of Luxembourg.

+ 352 26 63 81 1

www.azimutinvestments.com

info@azimutinvestments.com

February 2024

Past performance is not an indicator of current or future results.